# DIGITAL. FUNCTIONAL. PERFORMING.

# LINEA 5000

Netatmo









A brand of **La legrand**®



Linea 5000 provides a complete building access experience, from installation to daily use and maintenance, perfectly adapting to the modern lifestyle.





# Contents

- 4. Digital. Functional. Performing.
- 6. A perfect combination of Italian style and innovation
- 8. Finishes
- 10. BTicino 2 Wires technology
- 12. Smart configuration with Home + Project
- 16. Physical and digital customisation
- 18. Call modes
- 19. Access modes





# Technical features

- **20.** Connections and functions
- 21. Main features
- **22.** Additional modules
- 24. Installation contexts
- **26** Installation modes

# Catalogue and dimensional data

29 - 33 Catalogue 34 - 37 Dimensional data **39.** Online Tools

# Linea 5000 Digital. Functional. Performing.

## Linea 5000 with Netatmo is the new **BTicino 2 Wires Smart entrance panel.**

Ideal for the "digitalisation" of multi-family settings, it takes access to modern buildings to the next level. Featuring a large 7" touch screen display, a wide angle HD camera, digital filters and a modern and intuitive graphic interface, it integrates perfectly with contemporary buildings, conveying a feeling of innovation and high quality.

Connected

1873 2612 73 7236 1892

23, High street

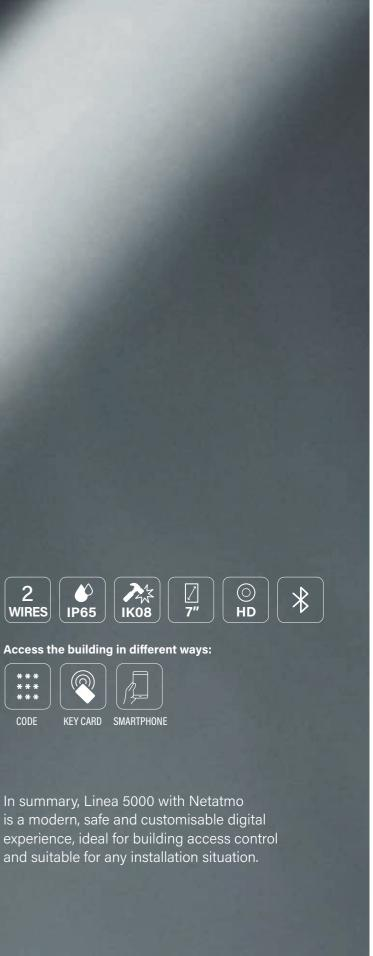
# Welcome

📓 Message package in the room near the staircase at ground floor. Thanks

5

WWW.BTICINO.COM





A perfect combination of Italian style and innovation

Inspired by modern architecture, Linea 5000 offers cutting-edge design, sophisticated details and innovative functions, enhancing the value of any entrance. The aluminium frame protects the display, while the bevelled edges give it a slim and yet sturdy appearance.



Sophisticated details and durable materials exude style and high quality.





The technology, including the sensors, is hidden behind dark glass that activates automatically when approached.



# Linea 5000

# 5 exclusive finishes to add value to every entrance.

### Find the solution for any room.

With 5 exclusive finishes in 60% recycled aluminium Linea 5000 with Netatmo can be easily adapted to all types of buildings, from contemporary of any size to classic architecture. Linea 5000 expresses robustness and high quality in every colour.

# Three finishes on demand made to order or project.

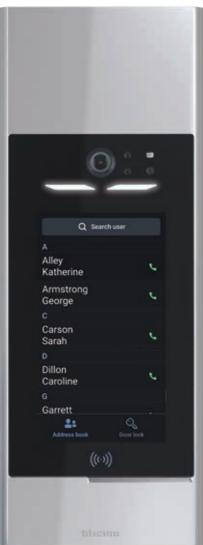




# Two finishes in the catalogue.



Steel



# **BTicino 2 Wires** technology.

No changes to your working habits. Same installation rules as for the 2 wires entrance panels.



Ideal for upgrading existing 2 wires video door entry systems (e.g. systems with Sfera entrance panels or traditional brass pushbutton panels). Bring your old system to the digital era with the new Linea 5000 with Netatmo.

Perfectly compatible with all the devices of the BTicino 2 wires video door entry system range: Classe 100 and Classe 300EOS video internal units, power supply units and system accessories.





# Wide angle HD camera

**Resolution:** 5 Megapixels **Digital filters** Horizontal field of view: (130°) Viewing field angle (diagonal): 160°

NOTE: The HD digital video signal is transmitted to internal units via PAL encoding on 2 Wires BUS SCS technology.

# Linea 5000 is suitable for all home environments.

With 2 wires technology and the possibility of customising the finish with the desired colour, logo and street number, it guarantees maximum adaptability in any living context.


# Building







# A sustainable approach



## Only active when needed

The proximity and brightness sensors contribute to energy efficiency, as the screen only activates when needed, automatically and only when someone approaches.





## Villa






# **Recycled aluminium**

The fixing frames of the Linea 5000 modules and the finishing frames are made of 60% recycled aluminium.

# **Smart Configuration** with Home + Project





# A new experience. Completely digital.

Linea 5000 with Netatmo will allow you to make your work "digital", and therefore more efficient, for a whole new user experience. Thanks to the Home + Project app, it will also be possible to remotely digitally configure, manage and update the pushbutton panel using a smartphone or PC, quickly and without the use of physical configurators.

With the new Linea 5000 with Netatmo, working has never been so smart.

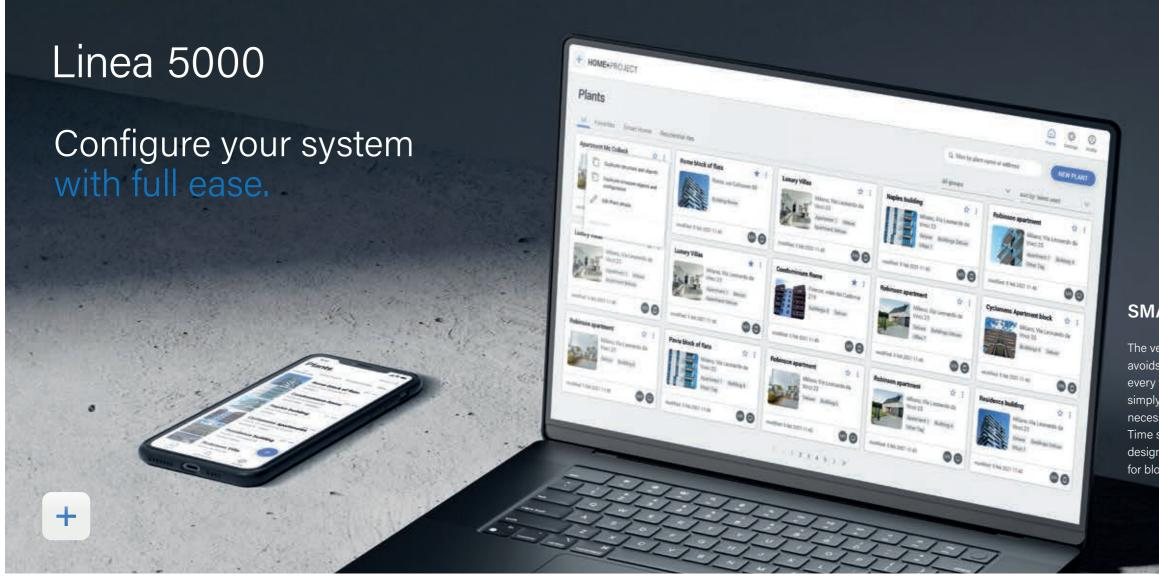
HOME + PROJECT IS COMPLETELY FREE AND CAN BE DOWNLOADED FROM THE APP STORE AND GOOGLE PLAY







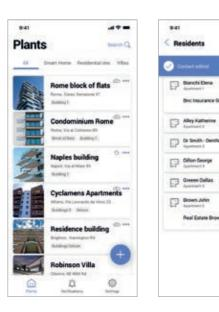
HOME + PROJECT





## HOME + PROJECT. To digitally design, configure and customise the video door entry system

HOME + PROJECT - a new work tool for the installer. Available as a web app for Desktop PCs at https://homeproject.legrand.com and as a smart device mobile app for on-site configuration. The App automatically recognises the devices in the system to be configured, can replicate in other homes the stored projects and allows to maintain the system remotely.



# **REMOTE ADDRESS BOOK EDITING**

....

# SMART APTITUDE.

The very useful Copy&Paste function avoids the need of having to create every time a new system from scratch: simply copy a similar projects and make any necessary changes to achieve full customisation. Time savings are guaranteed, especially when designing multi-apartment systems or systems for blocks of terraced houses.

This digital tool helps simplify not only the configuration process, but also maintenance and customisation. Modify system parameters, update the address book and download the new entrance panel configuration, either remotely or directly on site via Bluetooth connection.

# Total adaptability.

The extensive customisation options, both physical and digital, bring unique freedom of expression. Possibility of customised finishes, with frames in assorted, logo and street number for total adaptability. All this makes Linea 5000 with Netatmo particularly suitable for meeting the customisation requests from architects, design studios, real estate developers and customers.

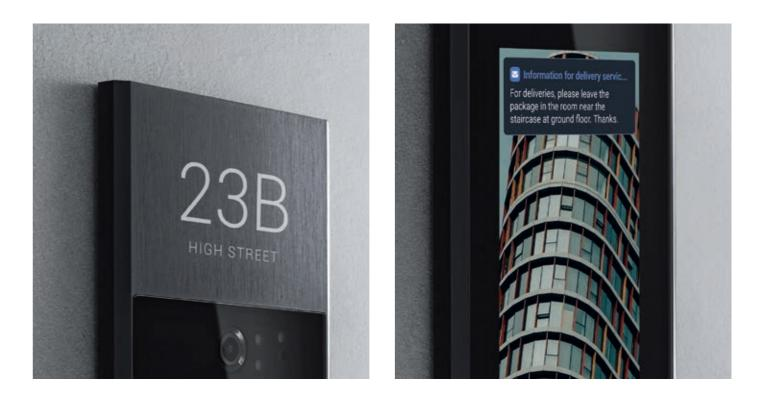


Physical customisation with street number



Physical customisation of the finishing frames

Using the specific online tool, it is possible to customise the finishing frames. Frames for customisation must be ordered using the specific custom part numbers (V/345101-02-03-04-05) - see the relevant catalogue pages.



# Digital customisation of the display

It is also possible to customise the display screens by changing the names of the residents in the address book, the display mode, adding a logo / address, as well as displaying messages for visitors/couriers, etc.

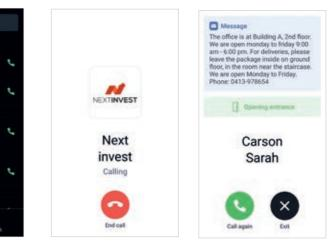
Q Search cor	ntact
A	
Katherine	~
Armstrong George	~
C	
Carson Sarah	~
D	
Dillon Caroline	~
G	
Garrett Eric	ς.
21	8
Address book	Door lock

Q Search use

White mode: for clear and intuitive use.

Dark mode: protect your eyes and save battery life.





The logo of adds a very personal touch.

Customisable messages for Airbnb guests, couriers and visitors.

# Linea 5000

# Multiple call modes. Smart call.



## ADDRESS BOOK

with list of residents' names.

### CALL WITH CODE (numeric or alphanumeric)

In this mode, in addition to the code you can also choose to have the address book.

### APARTMENT BLOCK/RISER/FLOOR/ **APARTMENT**

Entering the exact address of the apartment to call in the system.

....

Smart access.

## NUMERIC CODE

Pre-set. (maximum of 5 access codes, also with date/time schedule).

# **RFID KEYCARD**

Pre-programmed / registered. Keycards available in different colours.





# Multiple access modes.





## **SMARTPHONE**

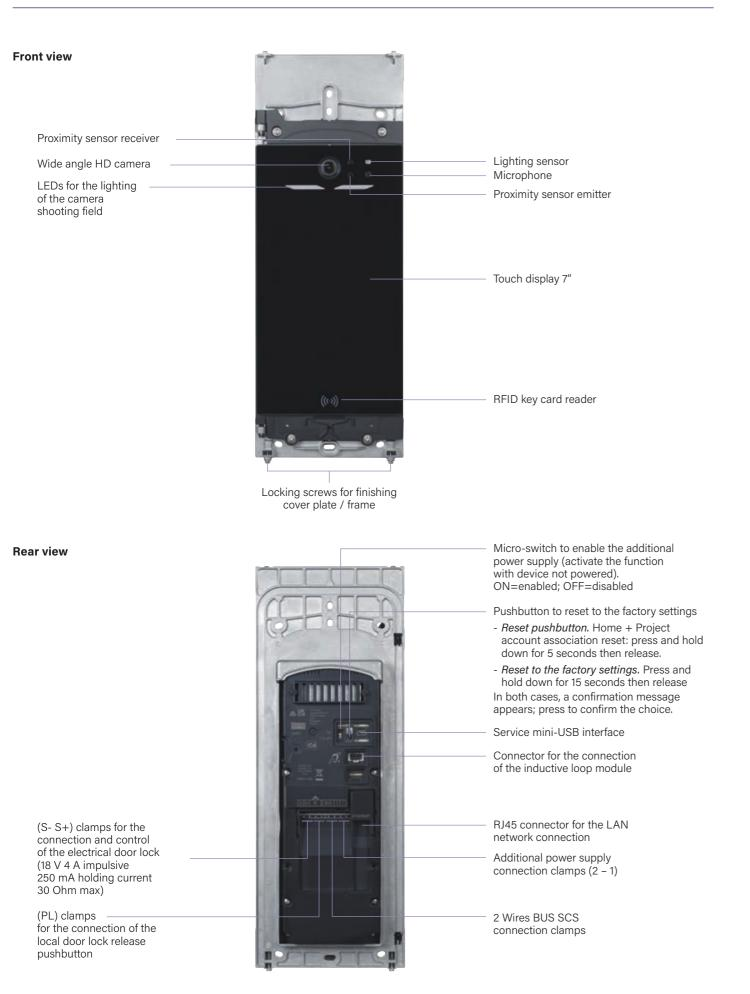
With Home + Security App via Bluetooth connection.



LINEA 5000

## Linea 5000 Connections and functions - display module 345000

## Linea 5000 Main features





**Display module** 



Inductive l	oop moo	dule
-------------	---------	------

- Voice feedbacks;

1	2	3
4	5	6
7	8	9
×	0	• 1

**Keypad module** 



- BTicino 2 Wires BUS SCS technology;
- Wide angle HD camera 5 Megapixels;
- Touch screen vertical display 7";
- Built-in RFID keycard reader ;
- IP65 protection index;
- IK08 protection index against mechanical impact;
- Flush mounted installation;
- Wall and surface mounted installation;
- Twilight sensor and night vision;
- Digital microphone with echo eliminator;
- Theme change display mode (light/dark);
- Local configuration via Bluetooth;
- Remote configuration via Ethernet / Wifi;
- Update of the residents' address book using the app (H+P and H+S);
- Direct call to the guard station (if present);
- Compatible with the additional Inductive Loop module.
- Compatible with the additional keypad module.



**RFID Smart Access module** 

**Additional modules** 

The Linea 5000 with Netatmo offer also includes 3 additional accessory modules, which can be installed in systems with at least 1 Linea 5000 display module, item 345000.

#### Keypad accessory module

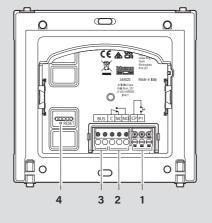
It allows the activation of an electrical door lock by means of a code. It is fitted with relay contacts (C - NO - NC) and clamps for the connection of a local door release pushbutton and can be programmed using the Home + Project app. It has the visual notification of the access status and night backlighting. To be completed with an appropriate frame, it can be used stand-alone or combined with a display module. Can be installed in 1-module flush mounted box, in wall mounted box or with dedicated accessory for 3+1 composition.



Aluminium finish



Nickel finish



 1 – Connection of the local door lock release pushbutton;
 2 – Built-in relay contacts; 3 - 2 wires SCS/BUS connection;

4 - Pushbutton to reset to the factory settings



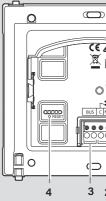
## Linea 5000

#### Additional modules

#### RFID smart access accessory module

It allows the activation of an electrical door lock by means of a keycard or with Home + Security app via bluetooth. It is fitted with relay contacts (C - NO - NC) and clamps for the connection of a local door release pushbutton and can be programmed using the Home + Project app. It has some LEDs for the visual notification of the access status and night backlighting. To be completed with an appropriate finishing frame, it can be installed in 1-module flush mounted box or in wall mounted box for surface installation.

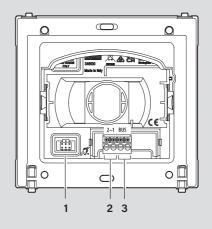




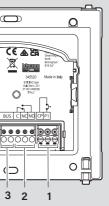
#### Inductive loop accessory module

It allows people wearing hearing aids fitted with (T) selector to use audio door entry communication. It is connected to the display module using the multicable supplied. To be completed with the appropriate finishing frame. Installation in 1-module flush mounted box or with the dedicated accessory for 3+1 composition.





blicino



- 1 Connection of the local door lock release pushbutton;
- 2 Built-in relay contacts:
- 3 2 wires SCS/BUS connection;
- 4 Pushbutton to reset to the factory settings.

1 – Connection to the display module 345000; 2 – Local power supply (2 – 1) connection;
3 – 2 wires SCS/BUS connection.

## Linea 5000 **Multi-family installation settings**

Designed for multi-family apartment blocks



**Ideal for the "digitisation" of multi-family settings,** Linea 5000 takes access to modern buildings to the next level. The 2 wires technology makes it possible to install all types of systems.



1

# Linea 5000

Single-family installation settings - villa

Also ideal for small installations and single-family or two family villas



Video internal unit Classe 100





# Power supply (12)

-	- 27
Server	

Maximum versatility. Linea 5000 is the modern, simple and fast solution that is also perfectly suited for villas and detached and semi-detached single-family or two-family dwellings.

Video internal unit Classe 300EOS

WWW.BTICINO.COM





### **Display module installation**

The Linea 5000 with Netatmo entrance panels and their add-on modules can be installed flush mounted or surface/wall mounted in different combinations, as shown in the following installation examples.

### Flush mounted installation of the display module



3-module fi	nishing frames	
In the catalogu	e	
345101 Aluminium	345102 Nickel	
Made to order	NIGNGI	
345103 Gold	345104 Titanium	345105 Steel

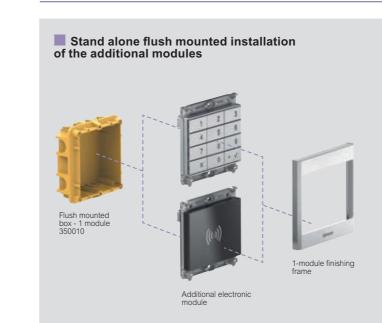
Wall or surface mounted installation of the display module



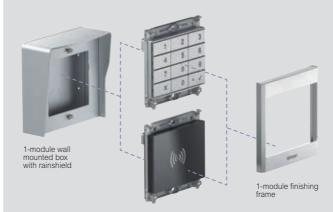


## Linea 5000

#### Additional module installation

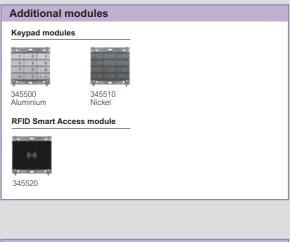


Stand alone wall mounted installation of the additional modules



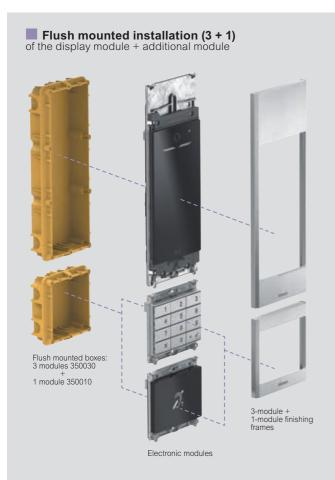
Additional electronic module



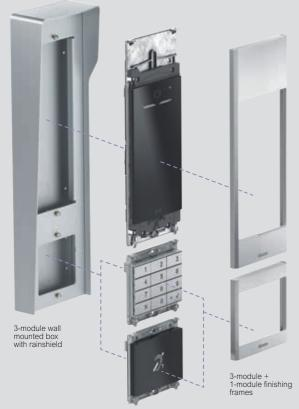





### Linea 5000 Display module + additional module installation




# Wall mounted installation (3 + 1) of the display module + additional module



Electronic modules





Additional	modules	
Keypad module	es	Inductive loop module
		æ
345500 Aluminium	345510 Nickel	345530

#### Wall mounted boxes with rainshield (3+ 1) modules



## Linea 5000 - Catalogue Display module and 3-module finishing frames



#### Item Display module

#### 345000 7" vertical display module

#### with wide-angle HD camera (5 M Pixels).

lock release pushbutton on clamps PL.

Display and audio/video module to be combined with one of the 5 frames in different finishes for the creation of 2 wires of the 5 frames in different finishes for the creation of 2 wires systems. Equipped with an HD camera with wide-angle field of view (130° horizontal), white LEDs for lighting and twilight sensor for night vision. High-resolution 7" touch screen display with shatter-proof glass (IK08), anti-fingerprint and proximity sensor for automatic switching on. With a digital microphone and echo eliminator for optimal sound performance. The flexible and user-friendly graphic interface is adaptable to any type of apartment block and interface is adaptable to any type of apartment block and allows a choice of 3 different call modes: address book call (list of residents' names), numeric or alphanumeric code call and block-staircase-floor-apartment logic code call. The direct call to the guard station and the customisation of the homepage logos also make it suitable for solutions with concierge or for commercial establishments. With advanced features such as voice feedback, automatic theme change (light/dark), customisation of welcome messages or instructions and temporary access code forwarding, it is suitable for residents and visitors of all ages and abilities. It also supports different modes for accessing the building: lock release with display code, RFID badge or Bluetooth via the Home + Security App, the resident's app. Programming and configuration requires the use of Home + Project (App or PC), the digital tool for the professional. Using this tool, it is possible to complete the entire configuration at the office, share it with other professionals and upload it to the display module via Bluetooth. Changes to residents' names and access codes (if the module has an active WiFi or Ethernet connection). Installation with 3-module flush mounted box 350030 or with wall mounted box 345331 or 345332. The book-like opening of the module allows for easy wiring. It allows the activation of an electrical door lock directly connected to clamps S+ and S- (18 V 4 A impulsive - 250 mA holding current 30 Ohm max) and of connecting a local door



#### MADE TO ORDER







345103

#### 345104

Einiching fromos in the estalogue

Item	Finishing frames - in the catalogue
345101	<b>3-module frame – Aluminum finish</b> 3-module frame in aluminum finish for display module 345000
345102	<b>3-module frame – Nickel finish</b> As 345101 but with Nickel finish
	Finishing frames - made to order
345103	<b>3-module frame – Gold finish</b> 3-module frame in Gold finish for display module 345000
345104	<b>3-module frame – Titanium finish</b> As 345103 but with Titanium finish
345105	<b>3-module frame – Steel finish</b> As 345103 but with Steel finish

### Linea 5000 - Catalogue Additional modules and 1-module finishing frames

# 345510 345520 345530

#### 345201



345202



345203



345204

#### Item Keypad modules

#### 345500 Additional keypad module in Aluminum finish

Keypad module with aluminium key finish for door lock opening in 2-wire systems where there is at least one Linea 5000 display module (345000). The keypad module is fitted with relay contacts (C – NO - NC) and clamps (CP - P1) for the connection of a local door release pushbutton and can be programmed using the Home + Project app. It has a programming reset pushbutton, LEDS for the visual notification of the access status and night backlighting. The device, to be completed with an appropriate frame, can be used stand-alone or combined with a display module in a 3+1 composition. To be installed in 1-module flush mounted box 350010, in wall mounted box 345311 or with dedicated accessory 345341 for 3+1 composition.

#### 345510 Additional keypad module in Nickel finish As 345500 but with NICKEL finish

#### 1-module finishing frames

- 345201 **1-module frame Aluminum finish** 1-module frame in aluminium finish for electronic modules 345500 - 345510 - 345520 - 345530.
- 345202 **1-module frame Nickel finish** As 345201 but with Nickel finish
- 345203 1-module frame Gold finish
- As 345201 but with Gold finish
- 345204 1-module frame Titanium finish
- As 345201 but with Titanium finish
- 345205 1-module frame Steel finish As 345201 but with Steel finish

#### Item RFID Smart access module

#### 345520 Additional RFID Smart access module

RFID/bluetooth smart access module for door lock opening in 2-wire systems where there is at least one Linea 5000 display module (345000), using the badge or using the Home + Security App via bluetooth.

The smart access module is fitted with relay contacts (C – NO - NC) and clamps (CP - P1) for the connection of a local door release pushbutton and can be programmed using the Home + Project app. It has a programming reset pushbutton, LEDS for the visual

notification of the access status and night backlighting. The device, to be completed with an appropriate finishing frame, can be installed in 1-module flush mounted box 350010 or in wall mounted box 345311 or 345312.

#### Inductive loop module

#### 345530 Additional Inductive loop module

Inductive loop module to be used in conjunction with the display module Linea 5000 (345000). It allows people wearing hearing aids fitted with (T) selector to use audio door entry communication. In this mode, the hearing aid receives the audio signal directly from the amplification system, bypassing the microphone of the hearing aid itself, improving audio quality and reducing background noise. It is connected to the display module using the appropriate multicable supplied. To be completed with the appropriate finishing frame (available in 5 finishes) The device CANNOT be used stand-alone but only as additional module in conjunction with the Linea 5000 display (345000). To be installed in 1-module flush mounted box 350010 or with the dedicated accessory 345341 or 345342 for 3+1 composition.

Linea 5000 - Catalogue Accessories



345111

345112



#### Item XL accessory plates

#### 345111 XL cover plate – Aluminium finish

XL accessory plate in aluminium finish used for the installation of Linea 5000 entrance panels in place of existing multipushbutton panels. The XL dimensions allow for easy replacement by covering the hole left by the existing plate, optimised for three 3-module boxes side by side.

345112 XL cover plate– Nickel finish As 345111 but with Nickel finish

#### Accessory plates compatible with LINEA 300

345121 Accessory plate compatible with Linea 300 – Aluminium finish

Accessory plate in Aluminium finish compatible with the Linea 300 pushbutton panels. Used for the installation of Linea 5000 entrance panels in replacement of existing Linea 300 pushbutton panels. The specific dimensions allow easy installation of the Linea 5000 digital display module to replace an existing Linea 300 pushbutton panel.

- 345122 Accessory plate compatible with Linea 300 Nickel finish
- As 345121 but with Nickel finish







345121



345122





. ..











345342

Flush mounted boxes
Flush mounted box - 1 module
Plastic flush mounted box – 1 module
Flush mounted box – 3 modules
Plastic flush mounted box – 3 modules
Wall mounted box with rainshield
Wall mounted box – 1 module- Aluminium finish
Wall mounted box with integrated rainshield – 1 module – Aluminium finish.
Wall mounted box – 1 module - Nickel finish
As 345311 but with Nickel finish
Wall mounted box – 3 modules - Aluminium finish
Wall mounted box with integrated rainshield – 3 modules – Aluminium finish.
Wall mounted box – 3 modules - Nickel finish
As 345331 but with Nickel finish
Wall mounted box – 4 modules - Aluminium finish
Wall mounted box with integrated rainshield – $(3+1)$ modules – Aluminium finish.
Wall mounted box – 4 modules - Nickel finish
As 345341 but with Nickel finish

Linea 5000 - Catalogue Customisable finishing frames

Spare parts





1-0-SP115

SP116

## Linea 5000 - Catalogue Smart Access RFID programmable keycards



Item	RFID programmable keycards
348200	Door lock release keycard - black
348201	Door lock release keycard - red
348202	Door lock release keycard - green
348203	Door lock release keycard - blue
348204	Door lock release keycard - orange
348205	Door lock release keycard - grey
348206	Door lock release keycard - yellow





V/345104

Item	Customisable 3-module finishing frames

- V/345101 Customisable 3-module frame Aluminum finish 3-module frame that can be customised with dedicated graphics and logos on request. Aluminium finish. Frame to complete the 345000 display module.
- V/345102 **Customisable 3-module frame Nickel finish** As V/345101 but with Nickel finish
- V/345103 Customisable 3-module frame Gold finish As V/345101 but with Gold finish
- V/345104 Customisable 3-module frame Titanium finish As V/345101 but with Titanium finish
- V/345105 Customisable 3-module frame Steel finish As V/345101 but with Steel finish



SP115 **3-module support frame** Spare part - 3-module aluminium support frame

1-module support frame

#### SP116 **1-module support frame**

Spare part – 1-module aluminium support frame



For the customisation of custom finishing frames with specific logos, text and graphics, use the online tool accessible through the **YouDiagram**software, **the video door entry system configurator and the www.bticino.com portal**.









## **Dimensional data**

129 m

2 5 6

8

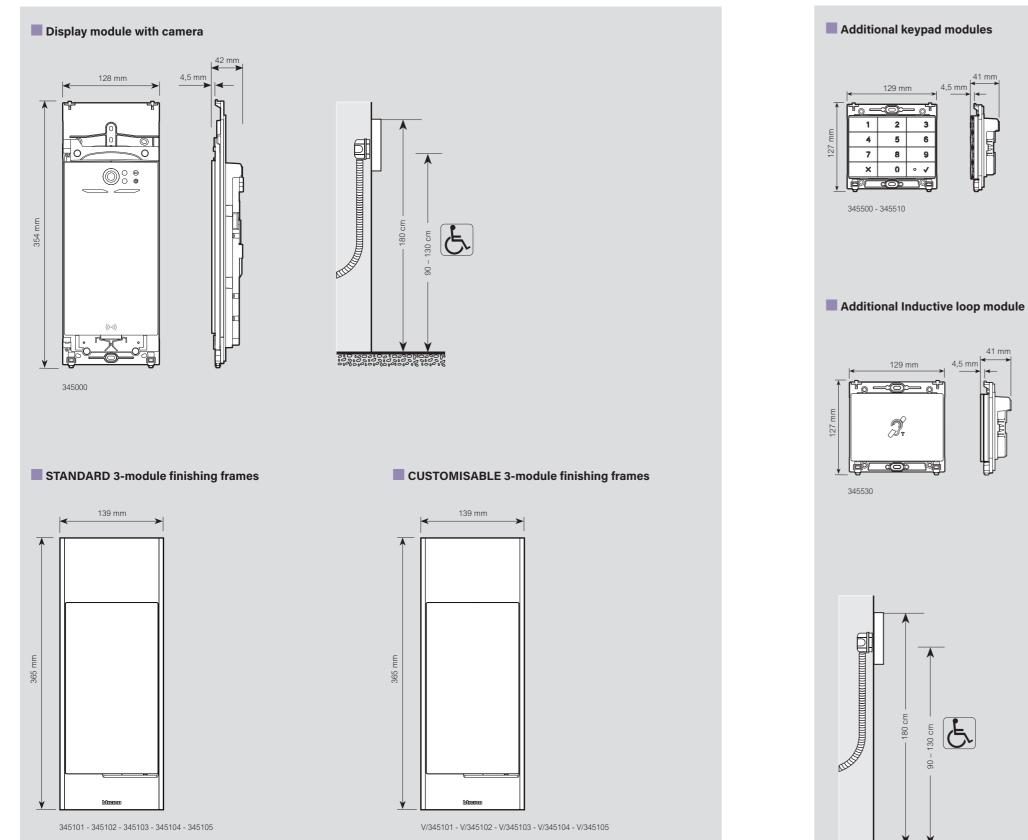
0

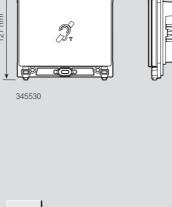
345500 - 345510

9

7

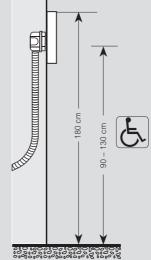
×

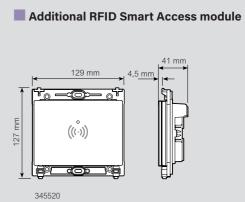




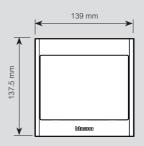
129 mm

41 mm





### 1-module finishing frames



345201 - 345202 - 345203 - 345204 - 345205

🤣 elkesan

# **Dimensional data**

## **Dimensional data**

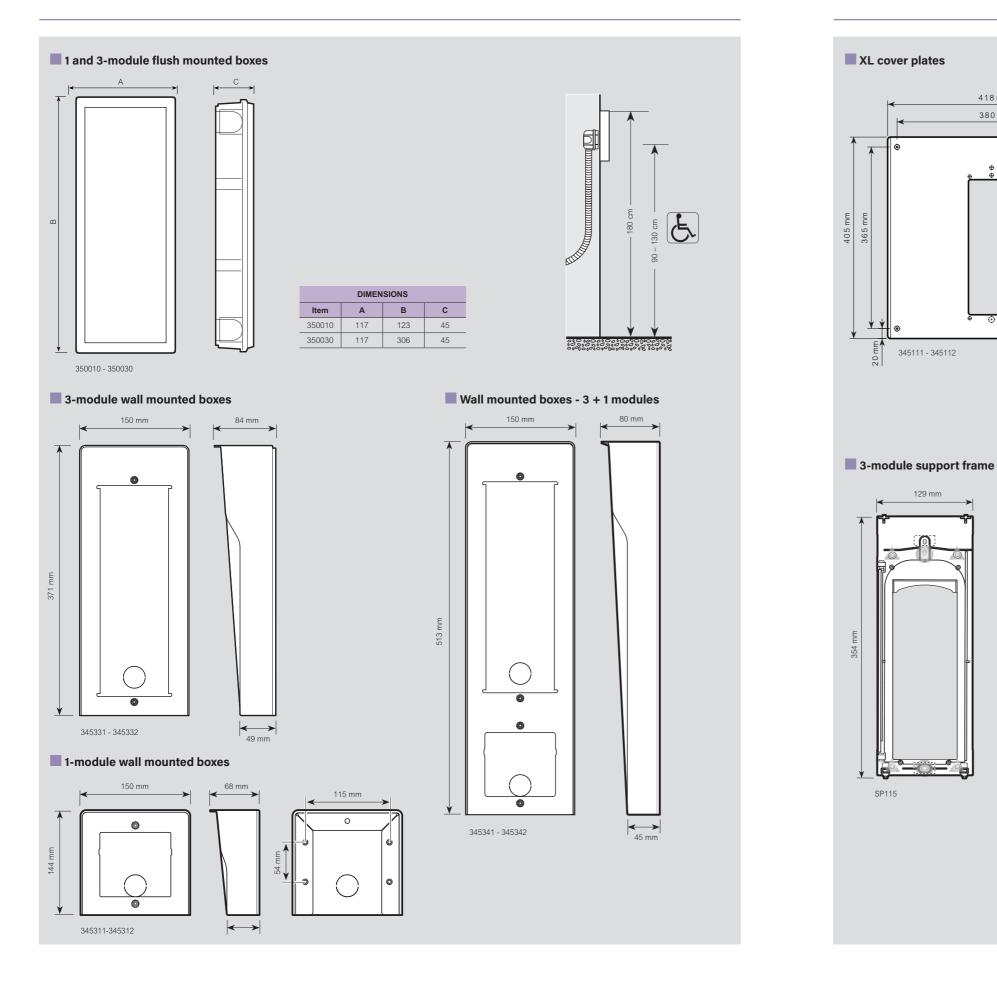
345111 - 345112

129 mm

39 mr

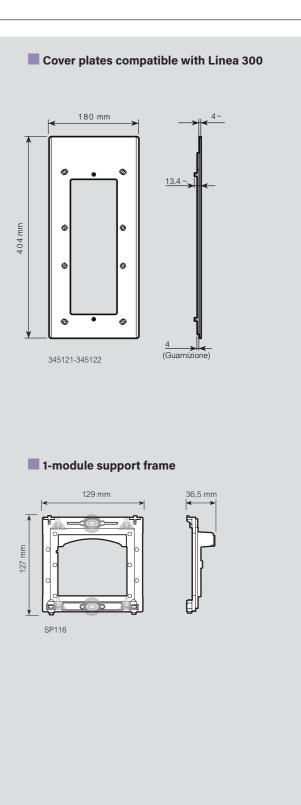
20 m

418 mm 380 mm



WWW.BTICINO.COM

SP115



# Linea 5000 Digital. Functional. Performing.



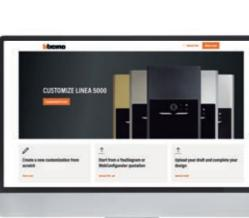
# Online design, budgeting and customisation tools



# YouDiagram

Can be downloaded from: https://www.bticino.com/tools/ design-software/youdiagram











Software for the design and budgeting of BTicino audio and video door entry systems (2 wires, IP, 8 wires, analogue).

It gives the possibility of creating a single line diagram of the system, which can then be exported in PDF and DXF format, of selecting the products and their finishes, of configuring the devices and checking current consumptions.

## Video door entry system Configurator

Web app for the configuration and budgeting of audio and video door entry systems for villas and apartment blocks.

What it allows to do:

**1. System creation**, depending on the type of system and the characteristics of the property.

2. Get an estimate. At the end of the configuration, a detailed and complete list of materials is generated.

3. Access the project at any time. Access the restricted area to view or modify the project.

Accessible from: https://vdeconfigurator.bticino.com/

## Online tool for the customisation of the Linea 5000 finishing frames

# Online application for the customisation of Linea 5000 finishing frames with specific text, logos and graphics.

After completing the online customisation process, the user can print a PDF file with a unique code.

The wholesaler receives the PDF file from the installer/commercial representative and sends it to BTicino together with the order. At BTicino, the order is processed as a "special order".

Accessible from: YouDiagram software

### BTicino SpA

Viale Borri, 231 21100 Varese - Italy www.bticino.com

Elkesan Oy 82200 Hammaslahti Finland +358 20 798 1060 www.elkesan.fi info@elkesan.fi

